

- 1.) How to set Internet Explorer mode in Microsoft Edge.
- 2.) How browsing data is cleared.(Cookies/Cache).
- 3.) How browser data for the "Internet Explorer view" is deleted. (Cookies/Cache).
- 4.) How to choose the right protocol.













How to set Internet Explorer mode in Microsoft Edge



- Open Edge
- click (click three dots)









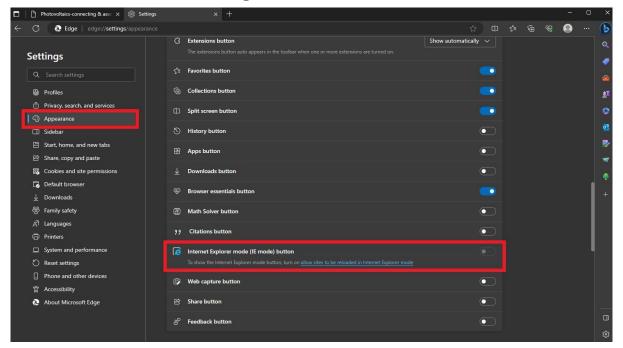




VERBINDUNGS- & MONTAGESYSTEME



Settings

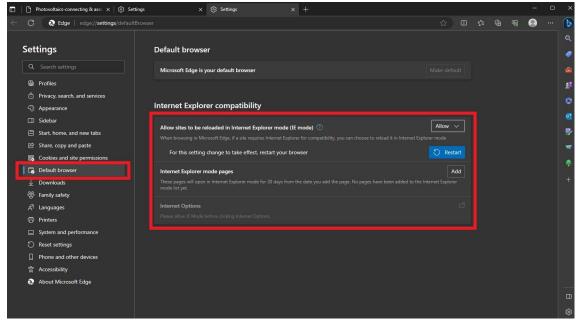


- > Appearance
- Click on the blue writing

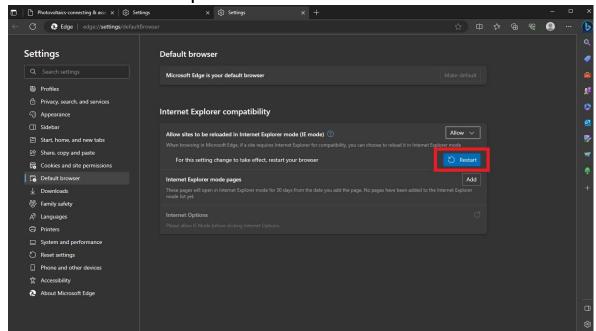
If you have any questions, please do not hesitate to contact me: a.stroncik@profiness.de



VERBINDUNGS- & MONTAGESYSTEME



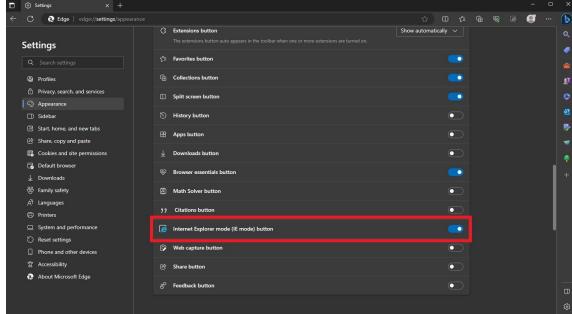
> Drop Down: Allow



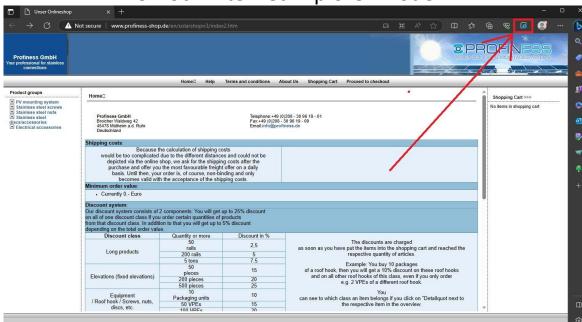
Restart



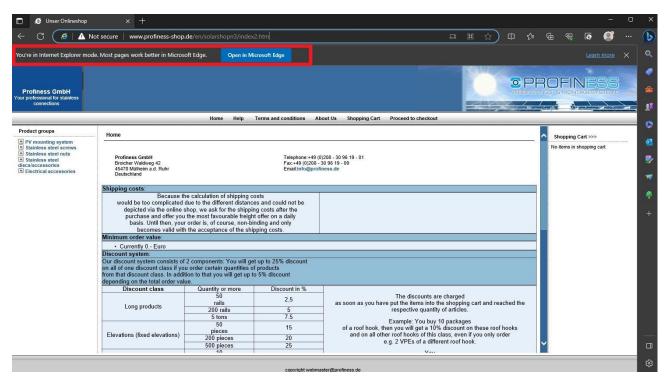
VERBINDUNGS- & MONTAGESYSTEME



Unlock Internet Explorer mode



Switch ON the "Internet Explorer" mode here



- You see the current website in the "Internet Explorer view"
- Depending on the size of the article category and the speed of the Internet connection, loading the categories can still take a few seconds
- Please remember to switch off the mode again after using our shop
- ➤ If you're still having trouble, visit our Browsing Data Erase section



How browsing data is cleared.(Cookies/Cache)

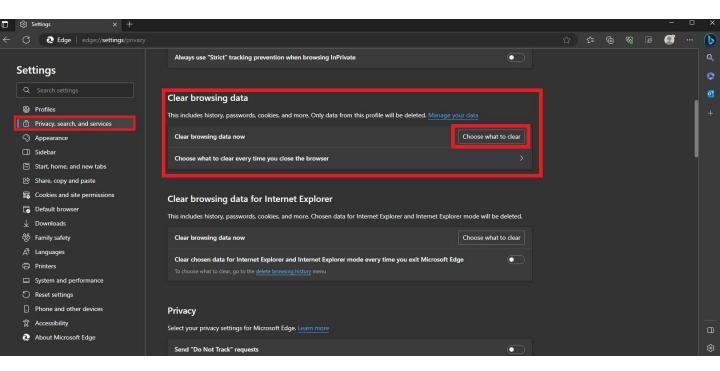


- Open Edge
- click (click three dots)



Settings

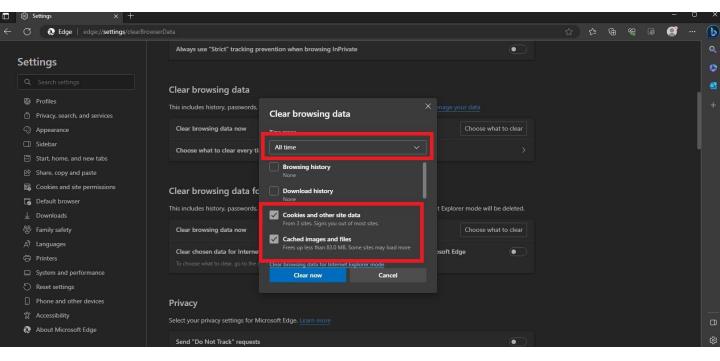
If you have any questions, please do not hesitate to contact me: a.stroncik@profiness.de



- Privacy, Search and Services
- Select items to delete







- Select total time
- > Tick at:
 - Cookies and Other Website Data
 - Cached Images and Data
- Delete now





How browser data for the "Internet Explorer view" is deleted. (Cookies/Cache)



Open Edge

click (click three dots)

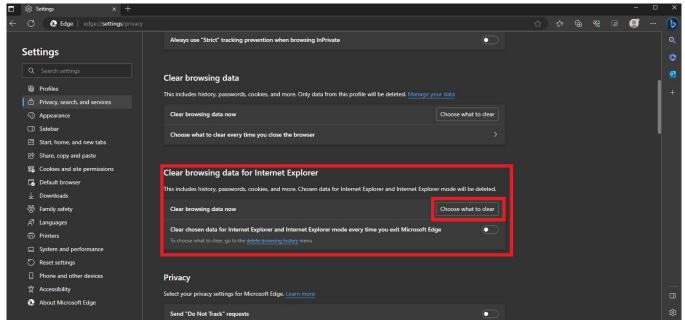


Settings

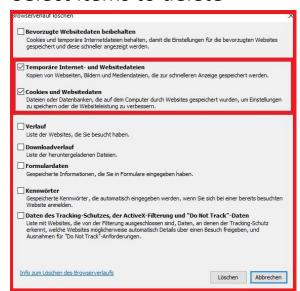
If you have any questions, please do not hesitate to contact me: a.stroncik@profiness.de



JNGS- & MO



- Privacy, Search and Services
- Select items to delete



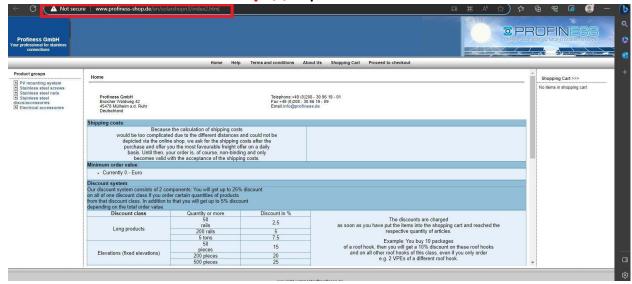
- Tick at:
 - Cookies and Other Website Data > Delete now
 - Cached Images and Data

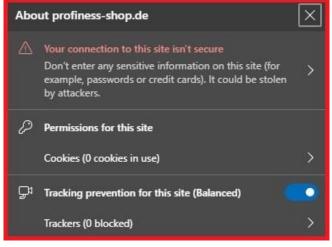
If you have any questions, please do not hesitate to contact me: a.stroncik@profiness.de



Tipps & Tricks How to choose the right protocol

➤ It should be noted that the online store works best on the "http://" protocol.





- No panic!
- Due to the age of our online shop, it is not possible otherwise.
 - Your data is still safe.